

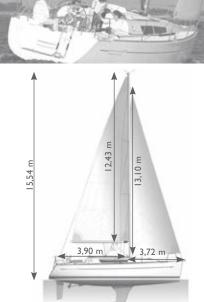
## Model $\searrow$ ear **DYSSE**









9,16 m

## SO 33i SO 33i Certification conform with CE regulation. S P E C I F I C A T I O N S **Overall length** 9,96 m 9,96 m Hull length 9,74 m 9,74 m Waterline length 9.16 m 9.16 m Beam 3.34 m 3.34 m Displacement light load with deep draft keel 4895 kg 4895 kg Standard draft cast iron fin keel with elongated bulb and exterior epoxy barrier coat 1,90 m 1,90 m 1500 kg 1500 kg Standard keel weight Shoal draft cast iron fin keel with elongated bulb and exterior epoxy barrier coat I,47 m Shoal keel weight 1695 kg -Swing keel version galvanised centreboard located in an external iron keel fin 0,85-2,20 m Swing keel weight 1516 kg Air Clearance measured from waterline to top of the mast 15,16 m 15,46 m A6 / B8 **CE category (\*swing keel version B6)** A6 / B8\* M. Lombard Architect/designer M Lombard 1601 Water capacity 160 L Fuel rotomolded tank located under aft berth with deck fill 140 L 140 L Holding tank rotomolded tank located in head compartment with valve for overboard discharge via gravity and deck fitting for pump out 85 L 85 L 1001 1001 Fridge compartment with vertical access SAILS Classic mainsail 80% battened, polyester sailcloth, Rutgerson® stainless steel eyes and 2 reinforced reef points with auto reef ■ 26.5 m<sup>2</sup> Furling genoa 115% high-tenacity Dacron cloth, UV luff protection, Rutgerson® stainless steel eyes ■ 25 m<sup>2</sup> Performance mainsail, semi-full batten, Prestige series tri-radial with sandwich construction of double taffeta layers ■ 27,6 m<sup>2</sup> and Mylar for form stability, 2 automatic reefs Performance furling genoa tri-radial Prestige series with sandwich constructions of double taffeta layers and Mylar ■ 27.7 m<sup>2</sup> \_ for form stability and UV luff protection, Rutgerson® stainless steel eyes Self-tacking jib horizontally-cut in high-quality dacron, UV luff protection, Rutgerson® stainless steel eyes □ 17,9 m<sup>2</sup> Furling mainsail polyester sailcloth, UV luff protection, Rutgerson® stainless steel eyes □ 25,7 m<sup>2</sup> Spinnaker optimal size for boat (not available from Jeanneau) 100 m² 100 m<sup>2</sup> Total sail area for standard mast and sails 51,5 m² 55,3 m²

- Not available Standard □ Option

This document is non contractual and we reserve the right to modify equipment or specification without advance notice. Updated July 2014.

		SO 33i	SO 33i Performance
SAII	L HANDLING		
Lazy b	<b>ag</b> in Sunbrella® Taupe fabric with integrated lazy jacks		
Genoa	winches 2 x Harken 35.2 self-tailing winches		-
Coachi	roof winch   x Harken 20.1 self-tailing winch		-
Coachi	roof winch 1 x Harken 35.2 self-tailing winch	-	
Genoa	winches 2 x Harken 40.2 self-tailing winches	-	
Genoa	tracks adjustable lead cars		-
Turnin	g blocks for genoa sheets		
Harke	n genoa tracks ball-bearing cars with control lines lead aft to cockpit	-	
Winch	handle I x Harken handle with ball-bearing grip		
Line ja	mmers Spinlock, on coachroof		
Mainsh	neet attached to padeyes forward of companionway hatch with sheet lead back to cockpit winch		-
Mainsh	neet traveller cockpit-mounted Harken traveller with ball-bearing cars and fine tune	-	
Spinna	ker deck hardware 2 x jammers on coachroof, 3-sheave return block on deck, padeyes on side decks	PREMIERE	PREMIERE
Asymn	netrical spinnaker gear halyard, 2 sheets, tack line lead forward on deck, 3 blocks		
MAS	T AND RIGGING		
	classic mast aluminium with double spreaders, deck-stepped		-
	performance classic mast aluminium with double spreaders, 9/10th fractional	-	
	ng rigging discontinuous 1x19 stainless steel wire		-
	cay fixed	-	-
	ay adjustable via a block and tackle system 1:16	-	-
	furler with attachment to stemhead fitting and furling line lead aft to roof winch		-
		-	-
	furler racing series with removable drum, double sail slot, furling line lead aft to roof winch	-	-
	<b>1g rigging</b> topping lift, mainsail halyard, genoa halyard, mainsheet, genoa sheets		-
-	ma® Running rigging mainsail halyard, genoa halyard, mainsheet with fine tune, genoa sheets, polyester boom topping lift	-	
	vang block and tackle system		-
-	<b>Doom vang</b> with gas cylinder and control line lead aft to the cockpit	-	
Ancho	<b>r light</b> and tricolour at masthead, steaming light and bicolour running light on leading edge of the mast	•	
1			
сос	KPIT & DECK STORAGE		
Wood	inlay on cockpit bench seating		
Wood			
Wood i Wood i	inlay on cockpit bench seating		
Wood i Wood i Cockpi Liferaf	inlay on cockpit bench seating cockpit floor inlay it locker I large cockpit locker to starboard under bench seat and separate gas locker on stern t locker located in dedicated compartment in stern		
Wood i Wood i Cockpi Liferaf	<b>inlay</b> on cockpit bench seating <b>cockpit</b> floor inlay <b>it locker</b> I large cockpit locker to starboard under bench seat and separate gas locker on stern		
Wood i Wood d Cockpi Liferaf Cockpi	inlay on cockpit bench seating cockpit floor inlay it locker I large cockpit locker to starboard under bench seat and separate gas locker on stern t locker located in dedicated compartment in stern	□ ■ 35x56x92 cm	
Wood i Wood Cockpi Liferaf Cockpi	inlay on cockpit bench seating cockpit floor inlay it locker I large cockpit locker to starboard under bench seat and separate gas locker on stern it locker located in dedicated compartment in stern it table large folding table mounted on stainless steel base	□ ■ 35x56x92 cm	□ ■ 35x56x92 cm -
Wood d Wood d Cockpi Liferaf Cockpi Cockpi	inlay on cockpit bench seating cockpit floor inlay it locker I large cockpit locker to starboard under bench seat and separate gas locker on stern it locker located in dedicated compartment in stern it table large folding table mounted on stainless steel base it table folding table mounted on pedestal	□ ■ 35x56x92 cm PREMIERE -	35x56x92 cm - PREMIERE
Wood d Wood d Cockpi Liferaf Cockpi Cockpi	inlay on cockpit bench seating cockpit floor inlay it locker I large cockpit locker to starboard under bench seat and separate gas locker on stern t locker located in dedicated compartment in stern it table large folding table mounted on stainless steel base it table folding table mounted on pedestal leather-covered steering wheel mounted on steering pedestal with grabrail and pod for instrumentation g steering wheel	35x56x92 cm     PREMIERE     -	35x56x92 cm - PREMIERE
Wood d Wood d Cockpi Liferaf Cockpi Cockpi Wheel Folding Compa	inlay on cockpit bench seating cockpit floor inlay it locker I large cockpit locker to starboard under bench seat and separate gas locker on stern t locker located in dedicated compartment in stern it table large folding table mounted on stainless steel base it table folding table mounted on pedestal leather-covered steering wheel mounted on steering pedestal with grabrail and pod for instrumentation g steering wheel		35x56x92 cm     -     PREMIERE     .
Wood i Wood i Cockpi Liferaf Cockpi Cockpi Wheel Folding Compa Transo	inlay on cockpit bench seating cockpit floor inlay it locker I large cockpit locker to starboard under bench seat and separate gas locker on stern it locker located in dedicated compartment in stern it table large folding table mounted on stainless steel base it table folding table mounted on pedestal leather-covered steering wheel mounted on steering pedestal with grabrail and pod for instrumentation g steering wheel ass		35x56x92 cm - PREMIERE -
Wood i Wood i Cockpi Liferaf Cockpi Cockpi Wheel Folding Compa Transo	inlay on cockpit bench seating cockpit floor inlay it locker I large cockpit locker to starboard under bench seat and separate gas locker on stern it locker located in dedicated compartment in stern it table large folding table mounted on stainless steel base it table folding table mounted on pedestal leather-covered steering wheel mounted on steering pedestal with grabrail and pod for instrumentation g steering wheel ass box seat folding seat for easy access to the transom		35x56x92 cm - PREMIERE 0
Wood i Wood i Cockpi Liferaf Cockpi Cockpi Folding Compa Transo Engine Swim I	inlay on cockpit bench seating cockpit floor inlay it locker I large cockpit locker to starboard under bench seat and separate gas locker on stern it locker I large cockpit locker to starboard under bench seat and separate gas locker on stern it table large folding table mounted on stainless steel base it table folding table mounted on stainless steel base it table folding table mounted on pedestal leather-covered steering wheel mounted on steering pedestal with grabrail and pod for instrumentation g steering wheel ass om seat folding seat for easy access to the transom controls throttle and engine control panel, warning lights, ignition protected by a plexiglass panel		35x56x92 cm - PREMIERE 0
Wood i Wood i Cockpi Liferaf Cockpi Wheel Folding Compa Transo Engine Swim I Cockpi	inlay on cockpit bench seating cockpit floor inlay it locker I large cockpit locker to starboard under bench seat and separate gas locker on stern it locker I large cockpit locker to starboard under bench seat and separate gas locker on stern it table large folding table mounted on stainless steel base it table large folding table mounted on steinless steel base it table folding table mounted on pedestal leather-covered steering wheel mounted on steering pedestal with grabrail and pod for instrumentation g steering wheel ass orm seat folding seat for easy access to the transom controls throttle and engine control panel, warning lights, ignition protected by a plexiglass panel adder stainless steel folding ladder mounted on transom step it shower retractable hot and cold water shower with tap		35x56x92 cm - PREMIERE 0 0 0 0 0 0 0 0 0 0 0 0 0 0 0 0 0 0
Wood i Wood i Cockpi Liferaf Cockpi Cockpi Folding Compa Transo Engine Swim I Cockpi Cockpi	inlay on cockpit bench seating cockpit floor inlay it locker I large cockpit locker to starboard under bench seat and separate gas locker on stern it locker I large cockpit locker to starboard under bench seat and separate gas locker on stern it table locker located in dedicated compartment in stern it table large folding table mounted on stainless steel base it table folding table mounted on pedestal leather-covered steering wheel mounted on steering pedestal with grabrail and pod for instrumentation g steering wheel ass om seat folding seat for easy access to the transom controls throttle and engine control panel, warning lights, ignition protected by a plexiglass panel adder stainless steel folding ladder mounted on transom step		
Wood d Wood d Cockpi Liferaf Cockpi Cockpi Folding Compa Transo Engine Swim I Cockpi Cockpi	inlay on cockpit bench seating cockpit floor inlay it locker I large cockpit locker to starboard under bench seat and separate gas locker on stern it locker I large cockpit locker to starboard under bench seat and separate gas locker on stern it table large folding table mounted on stainless steel base it table large folding table mounted on stainless steel base it table folding table mounted on steering pedestal with grabrail and pod for instrumentation g steering wheel mass orm seat folding seat for easy access to the transom controls throttle and engine control panel, warning lights, ignition protected by a plexiglass panel adder stainless steel folding ladder mounted on transom step it shower retractable hot and cold water shower with tap it sprayhood wide Sunbrella® Taupe with vinyl windscreen r locker forward, room for anchor and tackle		
Wood i Wood i Cockpi Liferaf Cockpi Wheel Folding Compa Transo Engine Swim I Cockpi Cockpi	inlay on cockpit bench seating cockpit floor inlay it locker I large cockpit locker to starboard under bench seat and separate gas locker on stern it locker located in dedicated compartment in stern it table large folding table mounted on stainless steel base it table folding table mounted on pedestal leather-covered steering wheel mounted on steering pedestal with grabrail and pod for instrumentation g steering wheel ass orm seat folding seat for easy access to the transom controls throttle and engine control panel, warning lights, ignition protected by a plexiglass panel adder stainless steel folding ladder mounted on transom step it shower retractable hot and cold water shower with tap it sprayhood wide Sunbrella® Taupe with vinyl windscreen r locker forward, room for anchor and tackle K HARDWARE		
Wood i Wood i Cockpi Liferaf Cockpi Wheel Folding Compa Transo Engine Swim I Cockpi Cockpi Cockpi	inlay on cockpit bench seating cockpit floor inlay it locker I large cockpit locker to starboard under bench seat and separate gas locker on stern t locker located in dedicated compartment in stern it table large folding table mounted on stainless steel base it table folding table mounted on pedestal leather-covered steering wheel mounted on steering pedestal with grabrail and pod for instrumentation g steering wheel ass orm seat folding seat for easy access to the transom controls throttle and engine control panel, warning lights, ignition protected by a plexiglass panel adder stainless steel folding ladder mounted on transom step it shower retractable hot and cold water shower with tap it sprayhood wide Sunbrella® Taupe with vinyl windscreen r locker forward, room for anchor and tackle K HARDWARE ulpit stainless steel		
Wood i Wood i Cockpi Liferaf Cockpi Wheel Folding Compa Transo Engine Swim I Cockpi Cockpi Ancho	inlay on cockpit bench seating cockpit floor inlay it locker I large cockpit locker to starboard under bench seat and separate gas locker on stern it locker I large cockpit locker to starboard under bench seat and separate gas locker on stern it table large folding table mounted on stainless steel base it table folding table mounted on stainless steel base leather-covered steering wheel mounted on steering pedestal with grabrail and pod for instrumentation g steering wheel ass orm seat folding seat for easy access to the transom controls throttle and engine control panel, warning lights, ignition protected by a plexiglass panel adder stainless steel folding ladder mounted on transom step it shower retractable hot and cold water shower with tap it sprayhood wide Sunbrella® Taupe with vinyl windscreen r locker forward, room for anchor and tackle MARE MARE ulpit stainless steel pulpits stainless steel with buoy bracket		
Wood i Wood i Cockpi Liferaf Cockpi Cockpi Cockpi Compa Transo Engine Swim I Cockpi Cockpi Cockpi D E C Bow pi Stern j Outbo	inlay on cockpit bench seating   cockpit floor inlay   it locker I large cockpit locker to starboard under bench seat and separate gas locker on stern   t locker I large cockpit locker to starboard under bench seat and separate gas locker on stern   t locker I large cockpit locker to starboard under bench seat and separate gas locker on stern   t locker I large cockpit locker to starboard under bench seat and separate gas locker on stern   t locker I large cockpit locker to starboard under bench seat and separate gas locker on stern   t table large folding table mounted on stainless steel base   it table folding table mounted on pedestal   leather-covered steering wheel mounted on steering pedestal with grabrail and pod for instrumentation   g steering wheel   ass   orm seat folding seat for easy access to the transom   controls throttle and engine control panel, warning lights, ignition protected by a plexiglass panel   adder stainless steel folding ladder mounted on transom step   it shower retractable hot and cold water shower with tap   it sprayhood wide Sunbrella® Taupe with vinyl windscreen   r locker forward, room for anchor and tackle   upit stainless steel   upit stainless steel   pulpits stainless steel with buoy bracket   ard engine bracket mounted on stern pulpit	<ul> <li></li></ul>	
Wood i Wood i Cockpi Liferaf Cockpi Cockpi Cockpi Compa Transo Engine Swim I Cockpi Cockpi Cockpi Cockpi D E C Bow p Stern j Outbo	inlay on cockpit bench seating cockpit floor inlay it locker I large cockpit locker to starboard under bench seat and separate gas locker on stern it locker I large cockpit locker to starboard under bench seat and separate gas locker on stern it locker located in dedicated compartment in stern it table large folding table mounted on stainless steel base it table folding table mounted on stainless steel base it table folding table mounted on steering pedestal with grabrail and pod for instrumentation g steering wheel ass orm seat folding seat for easy access to the transom controls throttle and engine control panel, warning lights, ignition protected by a plexiglass panel adder stainless steel folding ladder mounted on transom step it shower retractable hot and cold water shower with tap it sprayhood wide Sunbrella® Taupe with vinyl windscreen r locker forward, room for anchor and tackle K H A R D W A R E ulpit stainless steel pulpits stainless steel with buoy bracket ard engine bracket mounted on stern pulpit iss 1000 W combination rope and chain 10 mm, vertical-mounted in the anchor locker, hand-held remote, manual handle	<ul> <li></li></ul>	
Wood i Wood i Cockpi Liferaf Cockpi Cockpi Folding Compa Transo Engine Swim I Cockpi Cockpi Ancho D E C Bow p Stern j Outbo	inlay on cockpit bench seating cockpit floor inlay it locker 1 large cockpit locker to starboard under bench seat and separate gas locker on stern t locker located in dedicated compartment in stern it table large folding table mounted on stainless steel base it table folding table mounted on pedestal leather-covered steering wheel mounted on steering pedestal with grabrail and pod for instrumentation g steering wheel ass orm seat folding seat for easy access to the transom controls throttle and engine control panel, warning lights, ignition protected by a plexiglass panel adder stainless steel folding ladder mounted on transom step it shower retractable hot and cold water shower with tap it sprayhood wide Sunbrella® Taupe with vinyl windscreen r locker forward, room for anchor and tackle K H A R D W A R E ulpits stainless steel upoints stainless steel with buoy bracket ard engine bracket mounted on stern pulpit ass loop W combination rope and chain 10 mm, vertical-mounted in the anchor locker, hand-held remote, manual handle r roller single roller	<ul> <li></li></ul>	
Wood i Wood i Cockpi Liferaf Cockpi Cockpi Folding Compa Transo Engine Swim I Cockpi Cockpi Ancho D E C Bow pi Stern J Outbo Windla Ancho	inlay on cockpit bench seating cockpit floor inlay it locker I large cockpit locker to starboard under bench seat and separate gas locker on stern t locker located in dedicated compartment in stern it table large folding table mounted on stainless steel base it table folding table mounted on steering pedestal with grabrail and pod for instrumentation g steering wheel mounted on steering pedestal with grabrail and pod for instrumentation g steering wheel sss m seat folding seat for easy access to the transom controls throttle and engine control panel, warning lights, ignition protected by a plexiglass panel adder stainless steel folding ladder mounted on transom step it shower retractable hot and cold water shower with tap it sprayhood wide Sunbrella® Taupe with vinyl windscreen r locker forward, room for anchor and tackle K HARDWARE uppits stainless steel with buoy bracket ard engine bracket mounted on stern uplpit uss 1000 W combination rope and chain 10 mm, vertical-mounted in the anchor locker, hand-held remote, manual handle r roller single roller ring kit Delta anchor 16 kg with 28 meters of 10 mm chain and 40 meters of 18 mm line	<ul> <li></li></ul>	
Wood i Wood i Cockpi Liferaf Cockpi Wheel Folding Compa Transo Engine Swim I Cockpi Cockpi Ancho D E C Bow pi Stern j Outbo Windla Ancho Lifeling	inlay on cockpit bench seating cockpit floor inlay it locker I large cockpit locker to starboard under bench seat and separate gas locker on stern t locker located in dedicated compartment in stern it table large folding table mounted on stainless steel base it table folding table mounted on steering pedestal leather-covered steering wheel mounted on steering pedestal with grabrail and pod for instrumentation g steering wheel least folding seat for easy access to the transom controls throttle and engine control panel, warning lights, ignition protected by a plexiglass panel adder stainless steel folding ladder mounted on transom step it shower retractable hot and cold water shower with tap it sprayhood wide Sunbrella® Taupe with vinyl windscreen r locker forward, room for anchor and tackle K HARDWARE upit stainless steel steel steel steel with buoy bracket ard engine bracket mounted on stern pulpit uss 1000 W combination rope and chain 10 mm, vertical-mounted in the anchor locker, hand-held remote, manual handle r roller single roller ring kit Delta anchor 16 kg with 28 meters of 10 mm chain and 40 meters of 18 mm line as double level of stainless steel lifelines, stainless steel stanchions	<ul> <li></li></ul>	
Wood i Wood i Cockpi Liferaf Cockpi Cockpi Cockpi Compa Transo Engine Swim I Cockpi Cockpi Ancho D E C Bow pi Stern J Outbo Windla Ancho Lifeling	inlay on cockpit bench seating cockpit floor inlay it locker I large cockpit locker to starboard under bench seat and separate gas locker on stern t locker located in dedicated compartment in stern it table large folding table mounted on stainless steel base it table folding table mounted on stainless steel base it table folding table mounted on stering pedestal leather-covered steering wheel mounted on steering pedestal with grabrail and pod for instrumentation g steering wheel mounted on steering pedestal with grabrail and pod for instrumentation g steering wheel mounted on enderstand the steering pedestal with grabrail and pod for instrumentation g steering wheel mounted on enderstand the steering pedestal with grabrail and pod for instrumentation g steering wheel mounted on transom controls throttle and engine control panel, warning lights, ignition protected by a plexiglass panel adder stainless steel folding ladder mounted on transom step it shower retractable hot and cold water shower with tap ti sprayhood wide Sunbrella® Taupe with vinyl windscreen r locker forward, room for anchor and tackle K HARD WARE ulpits stainless steel pulpits stainless steel with buoy bracket ard engine bracket mounted on stern pulpit sts 1000 W combination rope and chain 10 mm, vertical-mounted in the anchor locker, hand-heid remote, manual handle r roller single roller ring kit Delta anchor 16 kg with 28 meters of 10 mm chain and 40 meters of 18 mm line as double level of stainless steel lifelines, stainless steel stanchions I		
Wood i Wood i Cockpi Liferaf Cockpi Cockpi Cockpi Compa Transo Engine Swim I Cockpi Cockpi Cockpi Cockpi D E C Bow p Stern I Outbo Windla Ancho Lifeling Toerai Cockpi	inlay on cockpit bench seating cockpit floor inlay it locker I large cockpit locker to starboard under bench seat and separate gas locker on stern it toble large folding table mounted compartment in stern it table folding table mounted on stainless steel base it table folding table mounted on stainless steel base it table folding table mounted on steering pedestal with grabrail and pod for instrumentation g steering wheel sss om seat folding seat for easy access to the transom controls throttle and engine control panel, warning lights, ignition protected by a plexiglass panel adder stainless steel folding ladder mounted on transom step it shower retractable hot and cold water shower with tap ti sprayhood wide Sunbrella® Taupe with vinyl windscreen r locker forward, room for anchor and tackle K HARDWARE ulpit stainless steel with buoy bracket ard engine bracket mounted on stern pulpit sss 1000 W combination rope and chain 10 mm, vertical-mounted in the anchor locker, hand-held remote, manual handle r roller sing singe roller ring kit Delea anchor 16 kg with 28 meters of 10 mm chain and 40 meters of 18 mm line es double level of stainless steel lifelines, stainless steel stanchions it shuminum mooring cleats forward and aft	<ul> <li></li></ul>	
Wood i Wood i Cockpi Liferaf Cockpi Cockpi Cockpi Compa Transo Engine Swim I Cockpi Cockpi Cockpi Cockpi D E C Bow p Stern I Outbo Windla Ancho Lifeling Toerai Cockpi	inlay on cockpit bench seating cockpit floor inlay it locker I large cockpit locker to starboard under bench seat and separate gas locker on stern t locker located in dedicated compartment in stern it table large folding table mounted on stainless steel base it table folding table mounted on stainless steel base it table folding table mounted on stering pedestal leather-covered steering wheel mounted on steering pedestal with grabrail and pod for instrumentation g steering wheel mounted on steering pedestal with grabrail and pod for instrumentation g steering wheel mounted on enderstand the steering pedestal with grabrail and pod for instrumentation g steering wheel mounted on enderstand the steering pedestal with grabrail and pod for instrumentation g steering wheel mounted on transom controls throttle and engine control panel, warning lights, ignition protected by a plexiglass panel adder stainless steel folding ladder mounted on transom step it shower retractable hot and cold water shower with tap ti sprayhood wide Sunbrella® Taupe with vinyl windscreen r locker forward, room for anchor and tackle K HARD WARE ulpits stainless steel pulpits stainless steel with buoy bracket ard engine bracket mounted on stern pulpit sts 1000 W combination rope and chain 10 mm, vertical-mounted in the anchor locker, hand-heid remote, manual handle r roller single roller ring kit Delta anchor 16 kg with 28 meters of 10 mm chain and 40 meters of 18 mm line as double level of stainless steel lifelines, stainless steel stanchions I		
Wood i Wood i Cockpi Liferaf Cockpi Cockpi Cockpi Compa Transo Engine Swim I Cockpi Cockpi Cockpi Cockpi Cockpi Stern j Outbo: Windla Ancho Lifeline Toerai Cleats Midshi	inlay on cockpit bench seating cockpit floor inlay it locker I large cockpit locker to starboard under bench seat and separate gas locker on stern it toble large folding table mounted compartment in stern it table folding table mounted on stainless steel base it table folding table mounted on stainless steel base it table folding table mounted on steering pedestal with grabrail and pod for instrumentation g steering wheel sss om seat folding seat for easy access to the transom controls throttle and engine control panel, warning lights, ignition protected by a plexiglass panel adder stainless steel folding ladder mounted on transom step it shower retractable hot and cold water shower with tap ti sprayhood wide Sunbrella® Taupe with vinyl windscreen r locker forward, room for anchor and tackle K HARDWARE ulpit stainless steel with buoy bracket ard engine bracket mounted on stern pulpit sss 1000 W combination rope and chain 10 mm, vertical-mounted in the anchor locker, hand-held remote, manual handle r roller sing singe roller ring kit Delea anchor 16 kg with 28 meters of 10 mm chain and 40 meters of 18 mm line es double level of stainless steel lifelines, stainless steel stanchions it shuminum mooring cleats forward and aft	<ul> <li></li></ul>	

	SO 33i	SO 3. Performa
TECHNICAL FEATURES AND OPTIONS		
CONSTRUCTION		
Deck Prisma Process® injected deck, ISO gelcoat surface, discontinuous balsa block coring		
Hull solid, hand-laid fibreglass, ISO glecoat surface, protective barrier coat		
Structure inner fibreglass grid, high-load zones cut out, drainage system through structure		
LIGHTS		
Flush mounted chromed brass LED ceiling lights in saloon and cabins		
Reading lights in cabins		
Gooseneck chart light mounted at nav station		
ELECTRICAL		
12v alternator output	80 A	80 A
Battery 80 Ah for domestic bank with charge distributor/isolator		
Extra 80 Ah for domestic battery	PREMIERE	PREMIER
Engine start/domestic battery capacity	80 Ah	80 Ah
Battery switches for engine bank, positive battery switch for domestic bank (when option is fitted) and negative general cut-off switch		
220 v shore power inlet with differential breaker, one 220 v plug per cabin, galley and saloon + 25 A Cristec charger	PREMIERE	PREMIER
PLUMBING		
Pressurised water distributed through-out the boat via semi-rigid hose		
"Heavy-duty" water pump and accumulator tank for consistent water pressure		
25 litres hot water tank that is connected to engine heat exchanger and 220v system (when 220 v shorepower system fitted)		
Manual bilge pump in the cockpit		
Chromed shower faucets in washroom		
Shower sumps equipped with individual electric pumps with filters and on-off switches		-
Manual pump marine toilets		-
		_
Yanmar 3YM20 <b>21 HP</b> , 15.3 Kw with heat exchanger		
Fully soundproofed engine compartment with engine access behind stairwell and from aft cabin		-
Stainless steel propeller shaft 25 mm diameter and maintenance free stuffing box		-
Fuel/water separator		-
Built-in muffler, air ventilation and stainless steel exhaust fitting aft		-
		-
Fixed 3-blade bronze propeller		-
Folding 3-blade propeller		-
COMFORT FEATURES AND OPTIONS	_	_
Fixed windows along coachroof with integrated opening ports		
Pleated curtain kit with integrated insect screens for hatches	PREFERENCE	PREFEREN
Opening cockpit and roof ports	2	2
Opening cockpit port into aft cabin	2 × PREMIERE	
Opening deck hatch in saloon	•	•
Opening deck hatch in forward cabin	•	
Opening deck hatch in aft cabin		-
Audio docking station Sonichub Simrad and 2 speakers in saloon	PREFERENCE	PREFEREN
Cockpit speakers watertight	PREFERENCE	PREFEREN
Forced air heating I unit 3900 BTU Webasto® diesel heater installed in cockpit lazerette, vents in forward cabin, aft cabin and saloon		

■ Standard □ Option - Not available

	<b>SO 3</b> 2C/1F
INTERIOR FEATURES AND OPTIONS	
WOOD	
Fine Teak® laminated panels with solid wood trim around galley, companionway and cabinetry, finished in satin UV stabilised varnish	•
Laminate floorboards laminated floorboards with light-coloured lines and sealed edges	•
FORWARD CABIN	
Forward cabin with V-berth	•
Double berth with high-density foam mattress	2 × 1,80
Storage locker under berth	
Cabinet with hanging rod	
Storage cabinet with shelves	
Wide, bi-fold door for easy access	
Vinyl lining on hull with lateral wood shelf	
Reading light	
AFT CABIN	
Aft cabin	
Double berth with high-density foam mattress	2,10 x 2
Deep cabinet with shelves and hanging rod	
Vinyl lining on hull with lateral wood shelf	
Leather storage organiser	PREFERE
Reading light	
HEAD	
Head compartment accessible from saloon with sink, storage cabinet, clothes hook, towel holder, toilet paper holder, shower sump with electric drainage pump	
Wet locker	
Navigation station	
Full-featured electrical panel with spare breakers, voltmeter and 12v plug	
Aft-facing nav station, seating on bench seat	•
Navigation desk with storage	•
SALOON	
Saloon with seating, cushions and storage under seating area	•
Folding saloon table with fiddles	•
Bottle storage compartment in table with leather cover	•
Cushion to fit under nav desk to convert portside settee to single berth	PREFEREI
Upper storage cabinets	•
Companionway with 4 varnished wood steps	•
GALLEY	
Galley with laminated countertops, chrome plumbing fittings, storage cabinets	-
L-galley to starboard with round stainless steel sink 100 L, icebox and cutlery storage	
Leather storage organiser	PREFERE
12v compressor under stove with evaporator plate located in fridge compartment	
2-burner stove (this stove is used when microwave option is ordered)	
Gimballed 2-burner stainless steel with oven with stainless steel protection bar (not compatible with microwave option)	
Luxury 2-burner stove with black finish, wood handle, stainless steel oven/broiler	
HEADROOM	
Forward cabin	I,86 n
Aft cabin	I,89 n
Companioway	I,88 n
Saloon	I,85 n
	1,00 11

■ Standard □ Option - Not available C = Cabins H = Head





JEANNEAU